

University of Jordan

Faculty of medicine



Batch 2013-2019





Br's name: Dr. Samar



Designed by Esraa Al-Salamin , dedication to Ghaida khraisat.

يش والتَّمَاليَّكُمَنَ اليَّكِدِ مِ

الحمد لله رب العالمين والصلاة والسلام علي سيدنا محد • الصادق الوعد الأمين ، اللهم أخرجنا من ظلمات الجهل والوهم ، إلى نور المعرفة والعلم..

Maternal and children health.

HEALTH

MOTHER

SOCIETY

Healthy children need healthy mothers



CHILD

WHO. Health definition.

- WHO 2001: Health is a complete physical, mental and social well-being state and not only absence of disease or ailment.
- This medullar ideas conform the totality in health, although there are differences between ages, countries, cultures, classes and gender that prevent a homogenous consensus.



Health.

 Physical and mental health, and wellbeing/social health, cannot exist independent. It belongs to interdependent dimensions.

 Health and disease exist simultaneously and are mutually exclusive only if the health is defined restrictively

Human health.

 Health and disease are determined by many factors that interact in social, psychological and biological form.

 Those that world-wide are associate with indicators of poverty and low levels of education.

Individual health.

- Individual health is affected by individual factors, social interaction, cultural structures and values society resources.
- Economic levels and health services eficacy and effectiveness have direct implications in the individual, familiar and communities health; from the local to the global setting.

Public health.

- Like a science and art, Public health is to promote health, to prevent diseases and to prolong the life through organized efforts of the society.
- The gains in health have been obtained as a result of improvements in the economic income, education, water provision, nutrition, hygiene, house, health services and the result of new knowledge on the causes, prevention and treatment of diseases.

PHEF and maternal/child health

PHEF 1:Population health monitoring and analyses

PHEF 2. Monitoring, investigation and control of risks and damages/

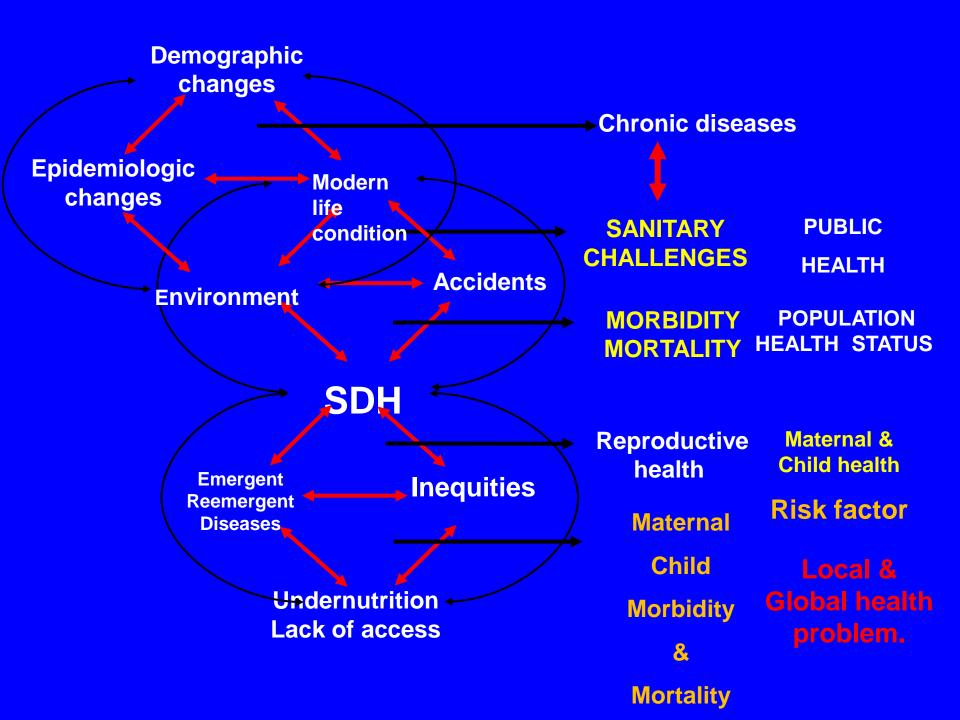
PHEF 4. Social participation & empowerment

PHEF 5. Development of policies and capacity of management. PHEF 9. Quality of health services

PHEF 3. Health promotion.

PHEF 7: Evaluation and promotion of the equitable access to the services

PHEF 11. Impact reduction of emergencies and disasters FESP 10. Researching & development



Public health challenges.

- Actual sanitary challenges requires to implement new strategies of public health that prevent the diseases appearance and promote total development of health.
- These challenges exist due to the priority of diseases treatment services by on promotion programs and primary prevention of diseases.

Reproductive health.

 Addresses the reproductive processes, functions and system at all stages of life.

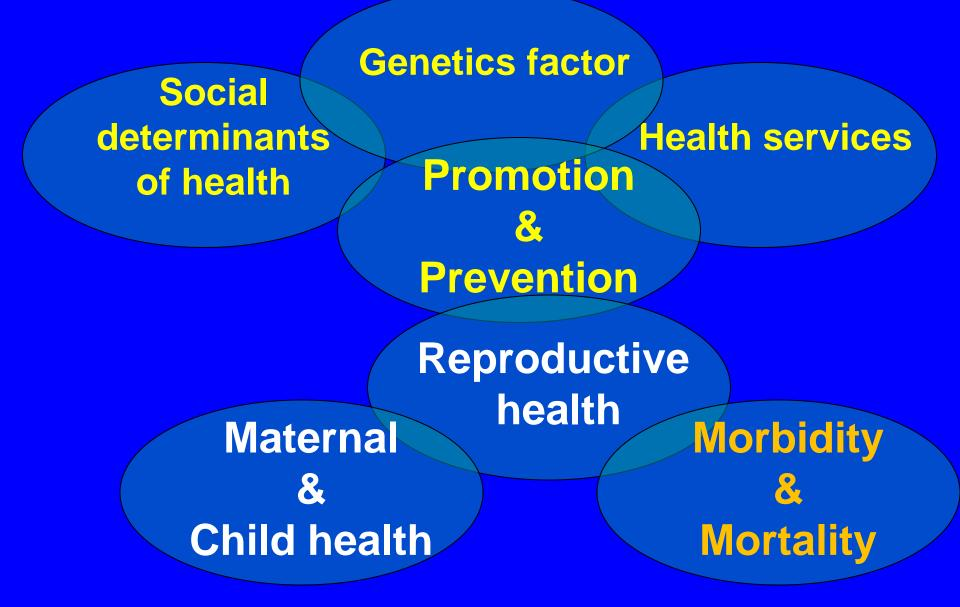
 Implies that people are able to have a responsible, satisfying and safe sex life and that they have the capability to reproduce and the freedom to decide if, when and how often to do so.

Reproductive health.

 Implicit the right to be informed of and to have access to safe, effective, affordable and acceptable methods of fertility regulation of their choice.

 Women right of access to appropriate health care services to go safely through pregnancy and childbirth and provide couples with the best chance of having a healthy infant.

Reproductive health universe.



Maternal health.

 Health of women during pregnancy, childbirth and the postpartum period.

 Motherhood, for too many women it is associated with suffering, ill-health and death.

 Haemorrhage, infection, HBP, unsafe abortion and obstructed labour still are major direct causes of maternal morbidity and mortality.

Maternal health care.

 Is a concept that encompasses family planning, preconception, prenatal, and posnatal care.

 Goals of preconception care can include providing education, health promotion, screening and interventions for women of reproductive age to reduce risk factors that might affect future pregnancies.

Maternal prenatal care.

 Prenatal care is the comprehensive care that women receive and provide for themselves throughout their pregnancy.

 Women who begin prenatal care early in their pregnancies have better birth outcomes than women who receive little or no care during their pregnancies.

Maternal postnatal care.

 Postnatal care issues include recovery from childbirth, concerns about newborn care, nutrition, breastfeeding and family planning.

 Time just after delivery is especially critical for newborns and mothers, especially during the first 24 hours. Twothirds of all maternal deaths occur in this postnatal period;.

Maternal health and developing countries.

 Most women do not have a good access to the health care and sexual health education services.

 A woman in sub-Saharan Africa has a 1 in 16 chance of dying in pregnancy or childbirth, compared to a 1 in 4,000 risk in a developing country – the largest difference between poor and rich countries of any health indicator.

Maternal health and developing countries.

 At the level of preconception and prenatal care, pregnancy complications and childbirth are the leading causes of death among women of reproductive age.

 Less than one percent of these deaths occur in developed countries, showing that they could be avoided if resources and services were available.

Maternal & child health.

 There are birth-related disabilities that affect many more women and go untreated like injuries to pelvic muscles, organs or the spinal cord.

 At least 20% of the burden of disease in children below the age of 5 is related to poor maternal health and nutrition, as well as quality of care at delivery and during the newborn period.

Maternal & child health.

 Yearly 8 million babies die before or during delivery or in the first week of life.

• Further, many children are tragically left motherless each year.

 These children are 10 times more likely to die within two years of their mothers' death.

Maternal and child health and disease

 Maternal and child health and disease has multi-factor origin and can exist of sequential and continuous form.

 Bad maternal conditions account for the fourth leading cause of death for women after HIV/AIDS, malaria, and tuberculosis

Maternal death.

 Death of a woman while pregnant or within 42 days of termination of pregnancy, irrespective of the duration and site of the pregnancy, from any cause related to or aggravated by the pregnancy or its management but not from accidental or incidental causes.

 Burden of maternal mortality is an important input to health decision-making.

Burden of morbidity and mortality in maternal period.

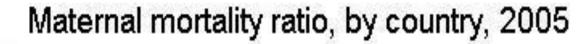
 Global burden of disease in pregnancy woman (GBDPW) analysis provides a comprehensive and comparable assessment of mortality and loss of health due to pregnancy and its risk factors in all regions.

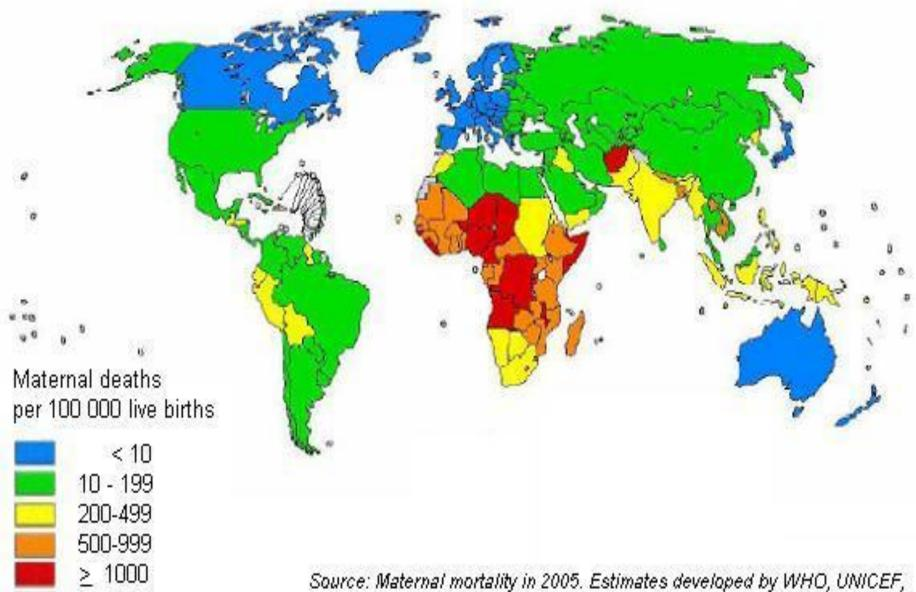
 Is assessed using the disability-adjusted life year (DALY), that combines years of life lost due to premature mortality.

Maternal death.

 To facilitate the identification of maternal deaths in circumstances in which cause of death attribution is inadequate, a new category has been introduced:

 Pregnancy-related death is defined as the death of a woman while pregnant or within 42 days of termination of pregnancy, irrespective of the cause of death.





not available

UNFPA and The World Bank. World Health Organization, 2007.

Maternal mortality.

 Critical indicator of population health reflecting the overall state of maternal health as well as quality and accessibility of PHC available to pregnant women and infants. Maternal mortality ratio is measured per 100 000 live births.

 Measuring maternal mortality accurately is difficult except where comprehensive registration of deaths and of causes of death exists.

Maternal mortality.

 Maternal deaths are clustered around the intrapartum (labour, delivery and the immediate postpartum); the most common direct cause globally is obstetric haemorrhage.

 Other major causes are: obstetric haemorrhage; anaemia; sepsis/infection obstructed labour; hypertensive disorders and unsafe abortions.

Maternal death risks.

 Risk of maternal death is affected by many factors like:

Frequency and spacing of births.

Nutrition level (maternal undernutrition)

Stature and maternal age.

Maternal death risk.

Appropriate medical and midwife support.

 Access to emergency and intensive treatment if were necessary.

• Lack of management capacity in the health system.

• No political will and lack of management capacity in the health system.

Maternal death risk.

 Another risk to expectant women is malaria. It can lead to anaemia, which increases the risk for maternal and infant mortality and developmental problems for babies.

 A majority of these deaths and disabilities are preventable, being mainly due to insufficient care during pregnancy and delivery.

Maternal death risk.

 HIV infection is an increasing threat. Mother-to-child transmission of HIV continues to be a major problem, with up to 45 per cent of HIV-infected mothers transmitting infection to their children.

 Further, HIV is becoming a major cause of maternal mortality in highly affected countries in Southern Africa, especially with the TB re-emergency.

يش والتَّمَاليَّكُمَنَ اليَّكِدِ مِ

الحمد لله رب العالمين والصلاة والسلام علي سيدنا محد • الصادق الوعد الأمين ، اللهم أخرجنا من ظلمات الجهل والوهم ، إلى نور المعرفة والعلم..

Children health.

 Child's health includes physical, mental and social well-being too.

• Each year more than 10 million children under the age of five die.

 At least 6.6 million child deaths can be prevented each year if affordable health interventions are made available to the mothers and children who need them.

Underlying causes of Child illness and death.

 Poverty: More than 200 million children under five live in absolute poverty, on less than \$1 per day.

 Under-nutrition and malnutrition: At least 200 million children under five are malnourished.

High fertility and short birth intervals.

Infant mortality

 Critical indicator of population health reflecting the overall state of maternal health as well as quality and accessibility of PHC available to pregnant women and infants.

 Infant Mortality Rate (IMR): number of infant deaths per 1,000 live births in a population.

Other indicators.

 Neonatal Death: Death of an infant less than 28 days after birth (<28 days).

 Postneonatal Death: Death of an infant between 28 days and one year after birth (28-364 days).

 Low Birthweight (LBW): Birth weight less than 2,500 grams and VLBW 1500.

Infant and neonatal mortality.

- Infant mortality rate is made up of two components: neonatal mortality (death in the first 28 days of life) & postneonatal mortality (death from the infants' 29th day but within the first year).
- The leading causes of neonatal death include birth defects, disorders related to short gestation (prematurity) and LBW, and pregnancy complications.

Neonatal mortality.

 The most to be preventable are those related to preterm birth and LBW, which represent approximately 20 percent of neonatal deaths.

 Postneonatal death reflects events experienced in infancy, including SIDS (Sudden Infant Death Syndrome), birth defects, injuries, and homicide. SIDS is the leading cause of postneonatal death.

Neonatal mortality.

 Most neonatal deaths usually occur in the first 24 hours of life, and three-quarters of neonatal deaths occur in the first week after birth.

 Most newborn deaths are preventable through affordable interventions. To address the high burden of newborn deaths care must be available during pregnancy, labour and postpartum.

Perinatal and fetal mortality.

 Health of infants depends in large part on their health in utero. A fetus with severe defects or growth problems may not be delivered alive.

 Because only live births are counted in infant mortality rates, perinatal and fetal mortality rates provide a more complete picture of perinatal health than does the infant mortality rate alone.

Perinatal mortality.

 The perinatal mortality rate includes both deaths of live-born infants through the first 7 days of life and fetal deaths after 28 weeks of gestation.

 This rate is a useful overall measure of perinatal health and the quality of health care provided to pregnant women and newborns.

Fetal death.

 Fetal death often is associated with maternal complications of pregnancy, such as problems with amniotic fluid levels and blood disorders.

 Also when birth defects, such as anencephalus, renal agenesis, and hydrocephalus, are present.

Fetal death.

 Rates of fetal mortality are 35 percent greater than average in women who use tobacco during pregnancy and 77 percent higher in women who use alcohol.

 Targeting prenatal risk screening and intervention to high-risk groups is critical to reducing this gap.

Stillbirth (around in the dark) Information about 4 million neonatal deaths worldwide is limited, even less information is available for stillbirths (babies born dead in the last 12 weeks of pregnancy) and there are no systematic global estimates.

 The numbers of stillbirths are high and regions in which most stillbirths occur, with under-reporting being a major challenge.

Under-five mortality rate (U5MR)

 Indicates the probability of dying between birth and exactly five years of age, expressed per 1,000 live births, if subject to current mortality rates.

 It has several advantages as a barometer of child well-being in general and child health in particular. It measures an 'outcome' of the development process.

Under-five mortality rate (U5MR)

 Is known to be the result of a wide variety of inputs:

- nutritional status and the health knowledge of mothers;
- level of immunization and oral rehydration therapy;
- availability of maternal and child health services (including prenatal care);

Under-five mortality rate (U5MR)

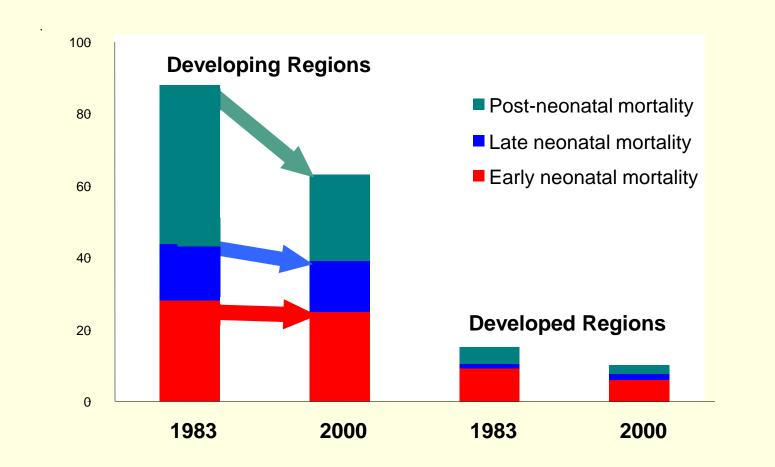
- Income and food availability in the family;
- Availability of safe drinking water and basic sanitation;
- Safety of the child's environment, among other factors

 U5MR is less susceptible to the fallacy due that is a picture of the health status of the majority of children (and of society as a whole).

Children < 5 years mortality (2008).

- Globally, 80 percent of all child deaths to children under five are due to only a handful of causes:
- pneumonia (19 %),
- diarrhea (18 %),
- malaria (8 %),
- neonatal pneumonia or sepsis (10 %),
- pre-term delivery (10 %),
- asphyxia at birth (8 %),
- measles (4 %),
- HIV/AIDS (3 %).

Deaths among infants under 7 days are decreasing more slowly than among older infants



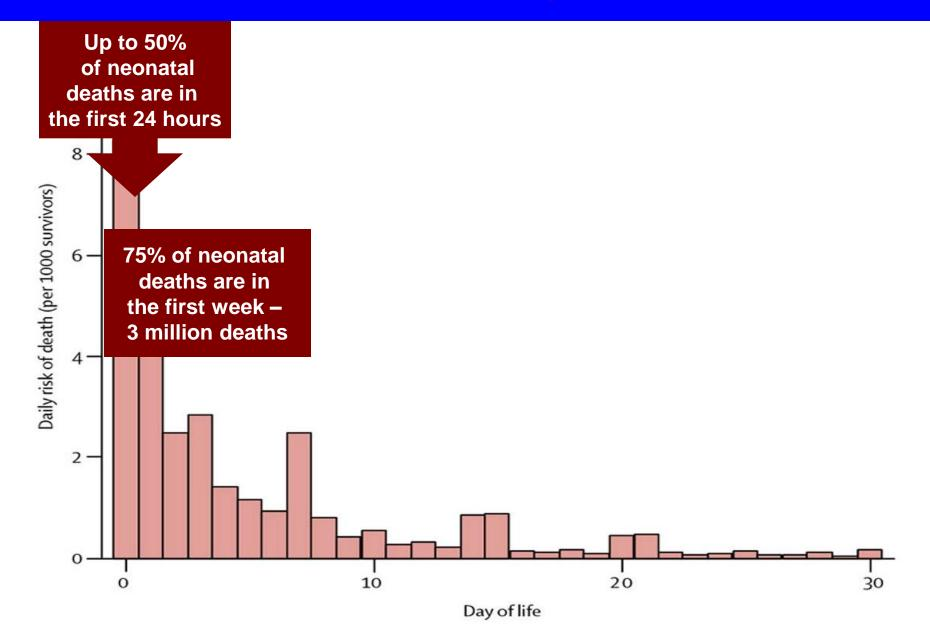
Source: RHR/WHO, 2003

Where do 4 million newborns die?

1.5 million (38% of all newborn deaths) occur in 4 countries of South Asia

NMR (per 1000 livebirths) <15</p>
15-29
30-45
>45

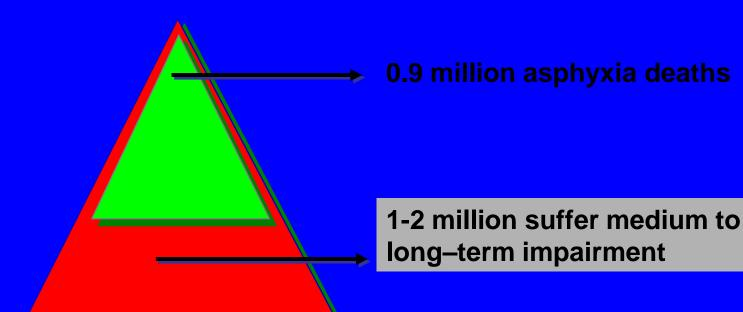
When do they die?



Spectrum of Asphyxia outcomes

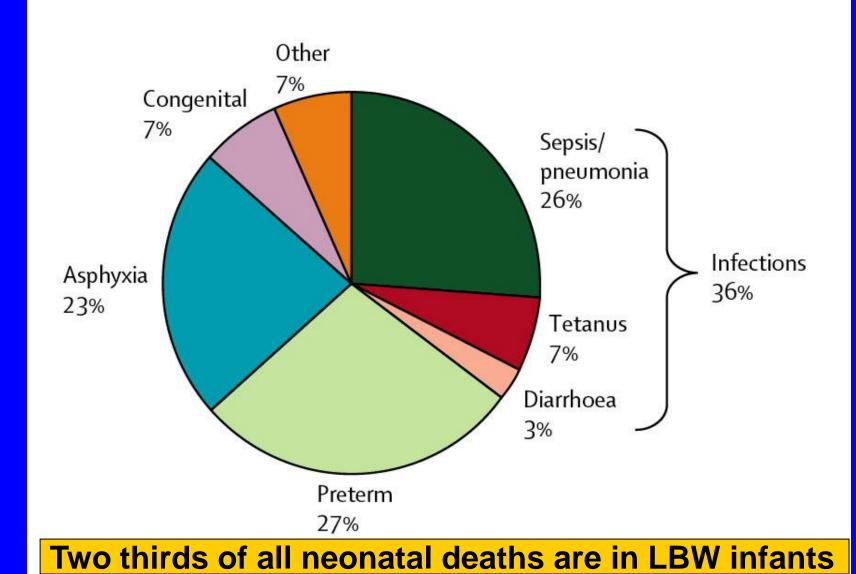
- Neonatal encephalopathy (mild/ mod / severe)
- Neonatal death as a consequence of NE
- (neonatal encephalopathy)
- Neurological disability as a complication of neonatal encephalopathy

Newborn Deaths from Asphyxia: the tip of an iceberg



Stillbirths from intrapartum hypoxia (~ 1 million deaths)

4 million newborn deaths – Why? almost all are due to preventable conditions



MDGs and maternal/child health

 Millennium Development Goal 4 aims to reduce child deaths by two-thirds(66%) between 1990 and 2015.

 Millennium Development Goal 5 has the target of reducing maternal deaths by three-quarters (75%) over the same period.

MDGs and maternal/child health

 Unfortunately, on present trends, most countries are unlikely to achieve either of these goals.

 A recent review of MDG progress, show that the world have only 32% of the way to achieving the child health goal and less than 10% of the way to achieving the goal for maternal health. Some emerging and reemerging problems to M & Ch Health.

- HIV/AIDS and TB plus Multirresistant TB.
- Dengue.
- Others viral haemorragic fever.
- Old neglected diseases with new burden.
- Cholera outbreaks in Africa and Asia.
- Avian and swyne flu.
- Conflicts, war and infraestructure destruction.
- Bad governance and uneffective polices.

- Preventive interventions:
- Vaccination
- Folic acid supplementation
- Tetanus toxoid
- Syphilis screening and treatment
- Pre-eclampsia and eclampsia prevention (calcium supplementation)
- Intermittent presumptive treatment for malaria in pregnancy

- Preventive interventions:
- Antibiotics for premature rupture of membranes
- Detection and management of breech (caesarian section)
- Labor surveillance
- Clean delivery practices
- Breastfeeding

Preventive interventions:

- Prevention and management of hypothermia
- Kangaroo mother care (skin-to-skin contact) for low birth-weight newborns
- Newborn temperature management
- Insecticide-treated materials
- Complementary feeding

- Preventive interventions:
- Zinc
- Hib vaccine
- Water, sanitation, hygiene
- Antenatal steroids
- Vitamin A
- Nevirapine and replacement feeding to prevent HIV transmission
- Measles vaccine

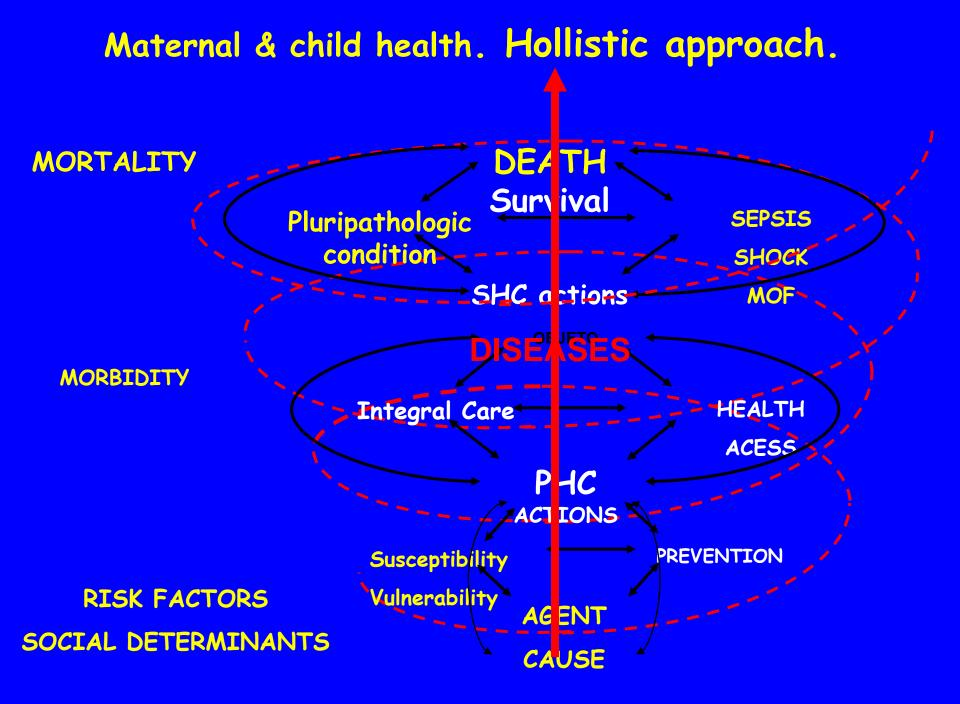
- Treatment interventions:
- Detection and treatment of asymptomatic bacteriuria.
- Corticosteroids for preterm labor.
- Newborn resuscitation
- Community-based pneumonia case management, including antibiotics
- Oral rehydration therapy

• Antibiotics for dysentery, sepsis, emerging and reemeging diseases.

Antimalarials

Zinc for diarrhea

Vitamin A in respiratory diseases.



Key facts (as of May 2012)

- 1-Every day approximately 800 women die from preventable causes related to pregnancy and childbirth.
- 2-99% of all maternal deaths occur in developing countries.
- 3- Young adolescents face a higher risk of complications and death as a result of pregnancy.

- Skilled care before during and after childbirth can save the lives of women and newborn babies.
- Between 1990 and 2010 maternal mortality worldwide dropped by almost 50%
- Everyday 8000 newborn babies die from preventable causes.
- Nearly 99% of all neonatal deaths occur in low and middle income countries

70% of global deaths among newborn babies happen in just two WHO regions: Africa and South East Asia

 Essential maternal and newborn care and access to care for complications can save the lives of mothers and newborn babies.

Some conclusions.

- Maternal, neonatal and child mortality has been very persistent in a global context.
- Now 38 percent of all child deaths (4 million) occur in the first month of life.
- More than 10 million children under 5yr die each year. Most result from preventable and treatable causes. That's 30,000 children a day.
- Most of these children live in developing countries



